



OKLAHOMA HORSE RACING COMMISSION AUDIT REPORT OF GAMING OPERATIONS WILL ROGERS DOWNS AND REMINGTON PARK

Contract Audit

October 2019

Cindy Byrd, CPA
State Auditor & Inspector

OKLAHOMA HORSE RACING COMMISSION AUDIT REPORT OF GAMING OPERATIONS WILL ROGERS DOWNS AND REMINGTON PARK OCTOBER 2019



Cindy Byrd, CPA | State Auditor & Inspector

2300 N. Lincoln Blvd., Room 123, Oklahoma City, OK 73105 | 405.521.3495 | www.sai.ok.gov

November 14, 2019

TO THE MEMBERS OF THE OKLAHOMA HORSE RACING COMMISSION

Transmitted herewith is the Audit Report of Gaming Operations for Will Rogers Downs and Remington Park for the month of October 2019. The report is the result of our monitoring and data accumulation in accordance with the State Auditor and Inspector's contract with the Oklahoma Horse Racing Commission (OHRC) and Title 3A of the Oklahoma Statutes for Gaming.

The goal of the State Auditor and Inspector is to promote accountability and fiscal integrity in state and local government. Maintaining our independence as we provide this service to the taxpayers of Oklahoma is of utmost importance.

We wish to take this opportunity to express our appreciation for the assistance and cooperation extended to our Office during our engagement.

Sincerely,

CINDY BYRD, CPA

OKLAHOMA STATE AUDITOR & INSPECTOR



TABLE OF CONTENTS

	PAGE
STATE AUDITOR AND INSPECTOR LETTER	4
TOTAL GAMING REVENUE	5
COMPARISON OF PRIOR MONTH AND PRIOR YEAR	6
YEAR TO DATE GAMING TOTALS	7
WILL ROGERS DOWNS REVENUE	8
REMINGTON PARK REVENUE	9
PRIOR TWELVE MONTH GRAPH	10



Cindy Byrd, CPA | State Auditor & Inspector

2300 N. Lincoln Blvd., Room 123, Oklahoma City, OK 73105 | 405.521.3495 | www.sai.ok.gov

TO THE MEMBERS OF THE OKLAHOMA HORSE RACING COMMISSION

We performed an audit in accordance with the OHRC Gaming Contract and Title 3A of the Oklahoma Statutes for Gaming. The information presented in this report is derived from gaming data obtained from the gaming vendors and licensees located at Will Rogers Downs and Remington Park for the month of October 2019.

Because our procedures do not constitute an audit conducted in accordance with generally accepted auditing standards, we do not express such an opinion on the information. This report relates only to this information and does not extend to any financial statements of the racetracks or racinos.

In planning and performing these procedures, we considered the internal control structure of the gaming departments; however, our procedures were substantially less in scope than the procedures we would have applied if we had been engaged to express an opinion on the internal controls. Accordingly, we do not express an opinion on their internal control structure.

Sincerely,

CINDY BYRD, CPA

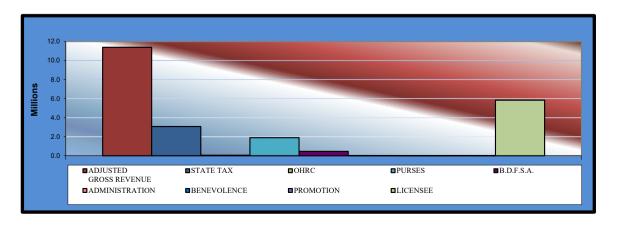
OKLAHOMA STATE AUDITOR & INSPECTOR

November 14, 2019



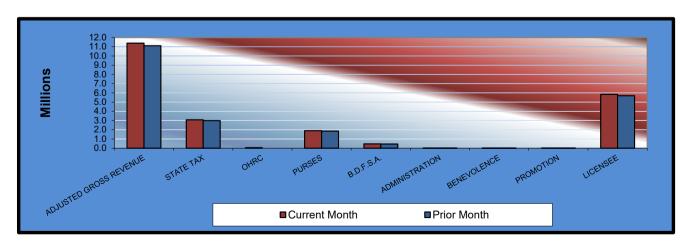
Gaming at Oklahoma Horse Racing Tracks Will Rogers Downs and Remington Park Total Gaming Revenue October 2019

	<u>TOTAL</u>	WILL ROGERS DOWNS	REMINGTON <u>Park</u>
Gaming Days This Month	62	31	31
Adjusted Gross Revenue	<u>\$11,389,666.62</u>	<u>\$1,692,461.29</u>	\$9,697,205.33
State Tax			
General Revenue Fund	369,408.93	20,309.54	349,099.39
Education Reform	2,708,998.80	148,936.59	2,560,062.21
Oklahoma Horse Racing Commission	56,948.32	8,462.30	48,486.02
Purse Fund			
<u>Purses</u>			
Thoroughbred	989,892.85	219,025.64	770,867.21
Quarterhorse	808,118.36	200,521.77	607,596.59
Paint & Appaloosa	96,494.12	22,280.20	74,213.92
Breeding Development Fund			
Special Account			
Thoroughbred	189,225.97	26,434.13	162,791.84
Quarterhorse	253,088.60	20,392.04	232,696.56
Paint & Appaloosa	21,417.76	2,265.78	19,151.98
<u>Administration</u>	40.000 =0	0.545.54	0.555.00
Thoroughbred	12,093.53	2,517.54	9,575.99
Quarterhorse	10,884.17	2,265.78	8,618.39
Paint & Appaloosa	1,209.35	251.75	957.60
Benevolence	0.040.77	4 050 77	4 700 00
Thoroughbred	6,046.77	1,258.77	4,788.00
Quarterhorse	5,442.09	1,132.89	4,309.20
Paint & Appaloosa	604.68	125.88	478.80
<u>Promotions</u>	40,000,50	0.547.54	0.575.00
Thoroughbred	12,093.53	2,517.54	9,575.99
Quarterhorse	10,884.17	2,265.78	8,618.39
Paint & Appaloosa	1,209.35	251.75	957.60
Licensee	\$5,835,605.27	\$1,011,245.62	\$4,824,359.65



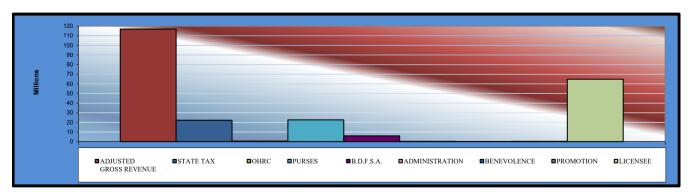
Gaming at Oklahoma Horse Racing Tracks Will Rogers Downs and Remington Park Comparison of Prior Month and Prior Year October 2019

	<u>TOTAL</u>	PRIOR MONTH	% CHANGE	October <u>2018</u>	% CHANGE
Gaming Days	62	60	3.33%	62	0.00%
Adjusted Gross Revenue	\$11,389,666.62	\$11,104,287.28	2.57%	\$11,352,802.83	0.32%
Otata Tau					
State Tax General Revenue Fund	369,408.93	359,355.13	2.80%	368,398.22	0.27%
Education Reform	2,708,998.80	2,635,270.95	2.80%	2,701,586.95	0.27%
Education Neionn	2,700,990.00	2,033,270.93	2.0070	2,701,300.93	0.27 /0
Oklahoma Horse Racing					
Commission	56,948.32	55,521.43	2.57%	56,764.01	0.32%
Purse Fund					
Purses					
Thoroughbred	989,892.85	966,749.71	2.39%	957,646.54	3.37%
Quarterhorse	808,118.36	789,725.95	2.33%	805,072.67	0.38%
Paint & Appaloosa	96,494.12	94,259.59	2.37%	96,139.34	0.37%
Breeding Development Fund	30,434.12	94,209.09	2.57 /0	30, 133.34	0.57 70
Special Account					
Thoroughbred	189,225.97	184,445.88	2.59%	217,280.34	-12.91%
Quarterhorse	253,088.60	246,350.03	2.74%	252,361.52	0.29%
Paint & Appaloosa	21,417.76	20,859.98	2.67%	21,353.34	0.30%
Administration	21,111.10	20,000.00	2.07 70	21,000.01	0.0070
Thoroughbred	12,093.53	11,807.13	2.43%	12,050.54	0.36%
Quarterhorse	10,884.17	10.626.42	2.43%	10.845.47	0.36%
Paint & Appaloosa	1,209.35	1,180.71	2.43%	1,205.05	0.36%
Benevolence	,	,		,	
Thoroughbred	6,046.77	5,903.56	2.43%	6,025.26	0.36%
Quarterhorse	5,442.09	5,313.21	2.43%	5,422.74	0.36%
Paint & Appaloosa	604.68	590.37	2.42%	602.53	0.36%
Promotions					
Thoroughbred	12,093.53	11,807.13	2.43%	12,050.54	0.36%
Quarterhorse	10,884.17	10,626.42	2.43%	10,845.47	0.36%
Paint & Appaloosa	1,209.35	1,180.71	2.43%	1,205.05	0.36%
Licensee	\$5,835,605.27	\$5,692,712.97	2.51%	\$5,815,947.25	0.34%



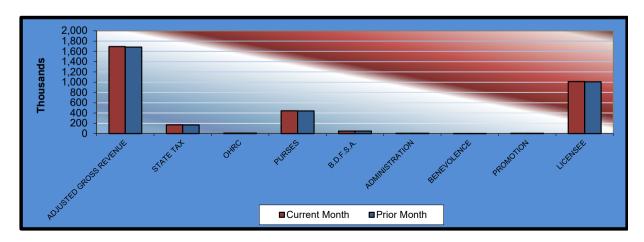
Gaming at Oklahoma Horse Racing Tracks Will Rogers Downs and Remington Park Year to Date Gaming Totals Comparison October 2019

	WILL ROGERS	REMINGTON	2019	2018	%
	DOWNS	PARK	TOTAL	TOTAL	CHANGE
Gaming Days This Year	304	304	608	608	0.00%
Adjusted Gross Revenue	\$16,927,931.20	\$99,986,782.50	<u>\$116,914,713.70</u>	\$116,229,833.90	0.59%
State Tax					
General Revenue Fund	203,135.22	2,459,524.18	2,662,659.40	2,631,077.88	1.20%
Education Reform	1,489,657.95	18,036,510.56	19,526,168.51	19,294,571.10	1.20%
Oklahoma Horse Racing Commission	84,639.65	499,933.88	584,573.53	581,149.18	0.59%
Purse Fund					
<u>Purses</u>					
Thoroughbred	1,973,185.79	9,822,277.88	11,795,463.67	11,525,644.69	2.34%
Quarterhorse	1,806,485.82	7,851,109.36	9,657,595.18	9,630,791.58	0.28%
Paint & Appaloosa	200,720.63	958,961.32	1,159,681.95	1,203,147.80	-3.61%
Breeding Development Fund					
Special Account					
Thoroughbred	238,143.12	2,242,074.55	2,480,217.67	2,698,163.52	-8.08%
Quarterhorse	183,710.41	3,006,807.82	3,190,518.23	3,170,636.03	0.63%
Paint & Appaloosa	20,412.19	247,473.91	267,886.10	219,233.11	22.19%
<u>Administration</u>					
Thoroughbred	22,680.33	123,736.94	146,417.27	145,885.24	0.36%
Quarterhorse	20,412.27	111,363.25	131,775.52	131,296.68	0.36%
Paint & Appaloosa	2,268.04	12,373.70	14,641.74	14,588.52	0.36%
<u>Benevolence</u>					
Thoroughbred	11,340.10	61,868.48	73,208.58	72,942.59	0.36%
Quarterhorse	10,206.13	55,681.63	65,887.76	65,648.36	0.36%
Paint & Appaloosa	1,134.03	6,186.85	7,320.88	7,294.25	0.37%
Promotions					
Thoroughbred	22,680.33	123,736.94	146,417.27	145,885.23	0.36%
Quarterhorse	20,412.27	111,363.25	131,775.52	131,296.68	0.36%
Paint & Appaloosa	2,268.04	12,373.70	14,641.74	14,588.52	0.36%
Licensee	\$10,614,438.88	\$54,243,424.29	\$64,857,863.17	\$64,545,992.94	0.48%



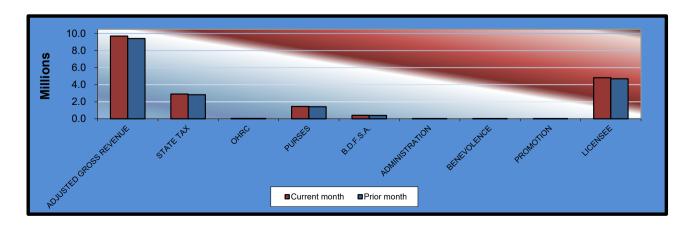
Gaming at Oklahoma Horse Racing Tracks Will Rogers Downs and Remington Park Will Rogers Downs Revenue October 2019

Will Rogers Downs	CURRENT MONTH	PRIOR MONTH	% CHANGE	October <u>2018</u>	% CHANGE
Gaming Days	31	30	3.33%	31	0.00%
Adjusted Gross Revenue	\$1,692,461.29	\$1,683,300.51	0.54%	\$1,679,278.48	0.79%
State Tax	00 000 54	00.400.04	0.540/	00.454.04	0.700/
General Revenue Fund Education Reform	20,309.54 148,936.59	20,199.61 148,130.44	0.54% 0.54%	20,151.34 147,776.52	0.79% 0.79%
Oklahoma Horse Racing Commission	8,462.30	8,416.50	0.54%	8,396.39	0.78%
Purse Fund					
<u>Purses</u>					
Thoroughbred	219,025.64	217,840.13	0.54%	217,319.63	0.79%
Quarterhorse	200,521.77	199,436.35	0.54%	198,959.86	0.79%
Paint & Appaloosa	22,280.20	22,159.60	0.54%	22,106.65	0.79%
Breeding Development Fund					
Special Account	22 121 12		0 = 40/		/
Thoroughbred	26,434.13	26,291.06	0.54%	26,228.23	0.79%
Quarterhorse	20,392.04	20,281.68	0.54%	20,233.21	0.78%
Paint & Appaloosa	2,265.78	2,253.53	0.54%	2,248.13	0.79%
<u>Administration</u>					
Thoroughbred	2,517.54	2,503.91	0.54%	2,497.93	0.79%
Quarterhorse	2,265.78	2,253.52	0.54%	2,248.13	0.79%
Paint & Appaloosa	251.75	250.39	0.54%	249.79	0.78%
Benevolence			0 = 40/		/
Thoroughbred	1,258.77	1,251.95	0.54%	1,248.96	0.79%
Quarterhorse	1,132.89	1,126.76	0.54%	1,124.07	0.78%
Paint & Appaloosa	125.88	125.21	0.54%	124.90	0.78%
<u>Promotions</u>		0 -00 04	0 = 40/	o 40= 00	/
Thoroughbred	2,517.54	2,503.91	0.54%	2,497.93	0.79%
Quarterhorse	2,265.78	2,253.52	0.54%	2,248.13	0.79%
Paint & Appaloosa	251.75	250.39	0.54%	249.79	0.78%
Licensee	\$1,011,245.62	\$1,005,772.05	0.54%	\$1,003,368.89	0.79%



Gaming at Oklahoma Horse Racing Tracks Will Rogers Downs and Remington Park Remington Park Revenue October 2019

Remington Park	CURRENT	PRIOR	%	October	%
Coming Davis	MONTH	MONTH	<u>CHANGE</u> 3.33%	2018 31	0.00%
Gaming Days	31	30	3.33%	31	0.00%
Adjusted Gross Revenue	\$9,697,205.33	\$9,420,986.77	2.93%	\$9,673,524.35	0.24%
State Tax					
General Revenue Fund	349,099.39	339,155.52	2.93%	348,246.88	0.24%
Education Reform	2,560,062.21	2,487,140.51	2.93%	2,553,810.43	0.24%
Oklahoma Horse Racing					
Commission	48,486.02	47,104.93	2.93%	48,367.62	0.24%
Purse Fund					
Purses					
Thoroughbred	770,867.21	748,909.58	2.93%	740,326.91	4.13%
Quarterhorse	607,596.59	590,289.60	2.93%	606,112.81	0.24%
Paint & Appaloosa	74,213.92	72,099.99	2.93%	74,032.69	0.24%
Breeding Development Fund					
Special Account					
Thoroughbred	162,791.84	158,154.82	2.93%	191,052.11	-14.79%
Quarterhorse	232,696.56	226,068.35	2.93%	232,128.31	0.24%
Paint & Appaloosa	19,151.98	18,606.45	2.93%	19,105.21	0.24%
Administration					
Thoroughbred	9,575.99	9,303.22	2.93%	9,552.61	0.24%
Quarterhorse	8,618.39	8,372.90	2.93%	8,597.34	0.24%
Paint & Appaloosa	957.60	930.32	2.93%	955.26	0.24%
<u>Benevolence</u>					
Thoroughbred	4,788.00	4,651.61	2.93%	4,776.30	0.24%
Quarterhorse	4,309.20	4,186.45	2.93%	4,298.67	0.24%
Paint & Appaloosa	478.80	465.16	2.93%	477.63	0.24%
<u>Promotions</u>					
Thoroughbred	9,575.99	9,303.22	2.93%	9,552.61	0.24%
Quarterhorse	8,618.39	8,372.90	2.93%	8,597.34	0.24%
Paint & Appaloosa	957.60	930.32	2.93%	955.26	0.24%
Licensee	\$4,824,359.65	\$4,686,940.92	2.93%	\$4,812,578.36	0.24%



Gaming at Oklahoma Horse Racing Tracks Will Rogers Downs and Remington Park Prior Twelve Month Graph October 2019

